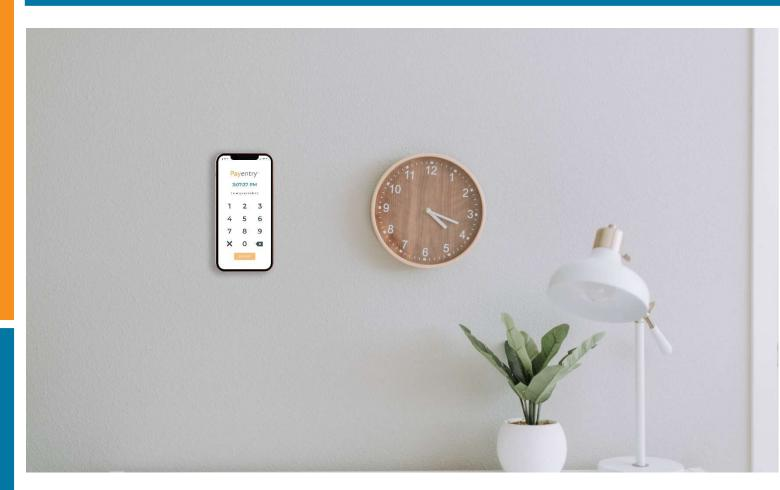


HOW TO:

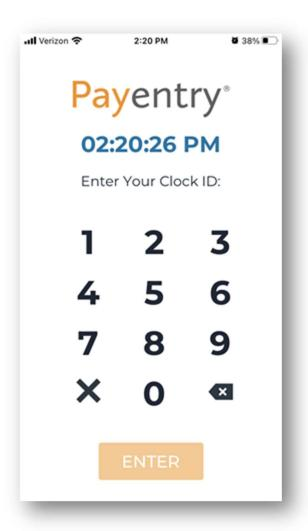
KIOSK CLOCK - EMPLOYEE





STEP 1:

Enter your Clock ID number and press enter





STEP 2:

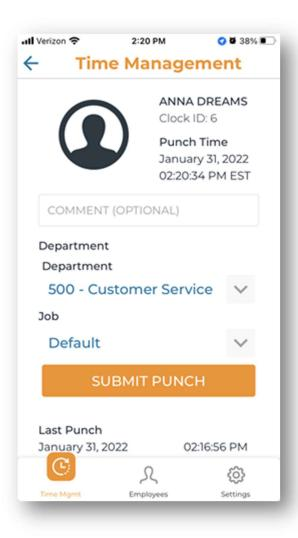
If your employer has enabled facial recognition for the app, you are taken to the facial recognition camera page, **take a portrait of yourself**





STEP 3:

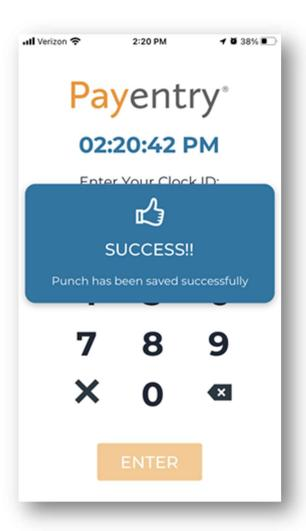
Optional: Select a Department or Job Code if you need to select a non-default department or job





STEP 4:

Click "Submit Punch" to record your punch



Use these same steps to punch in and out